COLLEGE OF THE CANYONS

Santa Clarita Community College District 26455 Rockwell Canyon, Santa Clarita, CA 91355

Office of Institutional Development and Technology

Hart District Graduates-Postsecondary Enrollment: Class of 2002, 2003, 2004, and 2005

Daylene M. Meuschke, Ed.D. Barry C. Gribbons, Ph.D.

June 2006



Table of Contents

Introduction	3
Methods	3
Results	4
Recommendations	9

Index of Figures

Figure 1.	Hart District Graduates-Class of 2002, 2003, 2004, and 2005: Postsecondary Enrollment at
	College of the Canyons
Figure 2:	Hart District Graduates-Class of 2002, 2003, 2004, and 2005: Postsecondary Enrollment
	at a Four-Year College or University
Figure 3:	Hart District Graduates-Class of 2002, 2003, 2004, and 2005: Postsecondary Enrollment
	Patterns

Index of Tables

Table 1.	Hart District Graduates-Class of 2002, 2003, 2004, and 2005: Postsecondary Enrollme	ent
	at College of the Canyons	6
T 11 0		
Table 2.	Hart District Graduates-Class of 2002, 2003, 2004, and 2005: Not Enrolled in College or No En	nrollment
	Match Found	6
Table 3	Hart District Graduates-Class of 2002, 2003, 2004, and 2005: Postsecondary Enrollme	ont
1 abic 5.	· · · · · · · · · · · · · · · · · · ·	
	at Four-Year Schools	7
Table 4.	Top Five Four-Year Schools Attended by Hart District Graduates –	
	Class of 2002, 2003, 2004, and 2005	8
Table 5.	Top Five Two-Year Schools Attended by Hart District Graduates –	
	Class of 2002, 2003, 2004, and 2005	9

Introduction

Each year College of the Canyons (COC) counselors visit the high schools in the Wm. S. Hart Union High School District to provide an orientation for graduating seniors interested in attending College of the Canyons. During these visits, prospective students have the opportunity to take college math and English placement tests and are invited to complete an application for the upcoming fall semester. In partnership with the Wm. S. Hart Union High School District, College of the Canyons' Office of Institutional Development and Technology conducted an analysis of the postsecondary enrollment for the Class of 2002, 2003, 2004, and 2005. These results are intended to assist the College and the Wm. S. Hart Union High School District in analysis and planning for outreach to graduating seniors.

Methods

A list of graduates from the Class of 2002, 2003, 2004, and 2005 (names, birthdates, and high school) were obtained from the Wm. S. Hart Union High School District Office. In 2003, College of the Canyons entered into an agreement with the National Student Loan Clearinghouse (NSLC) that enables the College to find out where former or prospective students transfer. The match between College records and NSLC is based on other colleges' submissions of students' names and dates of birth. The matched data were based on graduate records for the Class of 2002, 2003, 2004, and 2005. Most of our transfer colleges are included in the Clearinghouse program. However, the University of LaVerne is not a member. Currently, there are 2,838 colleges and universities participating in the Clearinghouse program (see Appendix A for a list of participating schools).

Throughout this report results are presented in the following categories:

- *Not Attending College / No Match*: defined as no subsequent enrollment match was found in the NSLC data files since high school graduation for each class (2002, 2003, 2004, and 2005).
- *COC Immediately*: defined as applicants who attended COC immediately after graduation from high school (Fall and / or Spring terms).
- *COC Other*: defined as graduates who attended COC sometime after one year following graduation from high school (Fall and / or Spring terms).
- *COC Summer Only*: defined as graduates who attended COC during the summer terms only following graduation from high school.
- *Four-Year Immediately:* defined as graduates who attended a four-year college or university immediately after graduation from high school and did not attend a two-year college.

• *Four-Year Ultimately:* defined as graduates who attended a four-year college or university sometime after one year following graduation and did not attend a two-year college.

Results

Enrollment at College of the Canyons. Figure 1 illustrates the postsecondary enrollment patterns at College of the Canyons for graduates from the Hart District's Class of 2002, 2003, 2004, and 2005. Overall, 60 percent of the graduates in 2002, 2003, 2004, and 49 percent of graduates in 2005 continued their education by enrolling at College of the Canyons at some point following graduation. The total percentage of students from the Class of 2005 attending COC at some point after graduation is likely to increase in the next two years. *More students attend COC* immediately following graduation than fouryear institutions. Nearly half of the Hart District 2002, 2003, 2004, and 2005 graduates attended COC immediately following graduation, followed by 20, 19, 19, and 21 percent at four-year institutions (Class of 2002, 2003, 2004, and 2005, respectively). About one in ten students from the Class of 2002, 2003, and 2004 attended COC during the Fall or Spring semester after one year following graduation from high school. As shown in Table 1, a small percentage of students from each graduating class (2002, 2003, 2004, and 2005) chose to take classes at COC during the summer terms only (5, 4, 4, and 2 percent, respectively). About one in five students from each graduating class (2002-2005) either did not attend college following graduation, attended a college that does not submit data to the National Student Loan Clearinghouse, or have placed a block on their records (see Table 3). Note that most colleges and universities participate in the National Student Loan Clearinghouse, including nearly all colleges and universities in the region (See Appendix A for a list of participating colleges and universities).

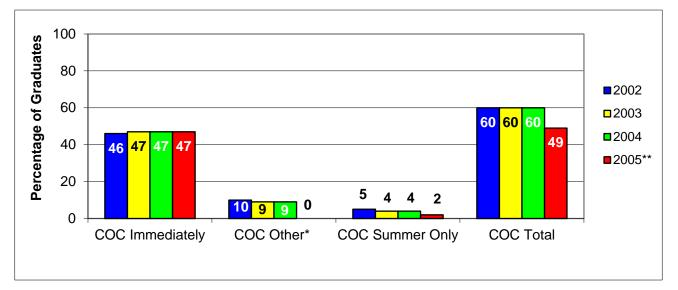


Figure 1 Hart District Graduates-Class of 2002, 2003, 2004, and 2005: Postsecondary Enrollment at College of the Canyons. Notes: *Attended COC one year after graduation or later (primary terms only-Fall or Spring). **The percentage of graduates attending COC will likely increase in the next two years.

Table 1 Hart District Graduates-Class of 2002, 2003, 2004, and 2005: Postsecondary Enrollment at College of the Canyons. Notes:*Attended COC one year after graduation or later (primary terms only-Fall or Spring). **The percentage of graduates attending COCwill likely increase in the next two years.

Hart	COC	COC	COC	COC	COC	COC		
District	Immediately	Other*	Summer	Immediately	Other*	Summer	COC	Class
Class	(N)	(N)	Only (N)	(%)	(%)	Only (%)	Total (%)	Size (N)
2002	1,028	223	104	46%	10%	5%	60%	2,253
2003	1,206	224	92	47%	9%	4%	60%	2,541
2004	1,199	226	113	47%	9%	4%	60%	2,574
2005**	1,325	N/A	35	47%	0%	2%	49%	2,803

Table 2 Hart District Graduates-Class of 2002, 2003, 2004, and 2005: Not Enrolled in College or No Enrollment Match Found

		Not	
		Attending	
Hart District	Class	College/No	No Match
Class	Size	Match (N)	(%)
2002	2,253	462	21%
2003	2,541	541	21%
2004	2,574	566	22%
2005	2,803	536	19%

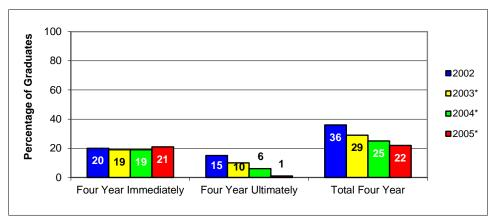


Figure 2 Hart District Graduates-Class of 2002, 2003, 2004, and 2005: Postsecondary Enrollment at a Four-Year College or University. Notes: *The percentage of graduates ultimately attending a four-year institution will likely increase in the next one to two years.

Enrollment at Four-Year Colleges. Figure 2 illustrates the postsecondary enrollment patterns at four-year colleges or universities for graduates from the Hart District's Class of 2002, 2003, 2004, and 2005. Overall, **36**, **29**, **25**, **and 22** *percent* of the graduates in 2002, 2003, 2004, and 2005 continued their education by enrolling at a four-year college or university at some point following graduation. While there appears to be a decline in the total percentage of graduates attending a four-

year institution, this is more likely an artifact of the previous cohorts having had more time to transfer from a community college like COC. Additional analyses will need to be conducted to see if there is an increase in the number of graduates enrolling at four-year colleges or universities. As previously stated, about one in five graduates from the Class of 2002, 2003, 2004, and 2005 attended a four-year college or university immediately following graduation (**20, 19, 19, and 21** *percent*, respectively). An additional **15, 10, 6, and 1** *percent* of graduates from the Class of 2002, 2003, 2004, and 2005, 2003, 2004, and 2005, 2004, and 2005 (respectively) ultimately went on to attend a four-year college or university at some point following one year after graduation.

Table 3 Hart District Graduates-Class of 2002, 2003, 2004, and 2005: Postsecondary Enrollment at Four-Year Schools. Notes: *Graduates who attended a "four year ultimately," shown in Table 3, may or may not have attended College of the Canyons as represented in Table 1.

	Four Year	Four Year	Total	Four Year	Four Year	Total	
Hart District	Immediately	Ultimately	Four	Immediately	Ultimately	Four	Class
Class	(N)	(N)*	Year (N)	(%)	(%)*	Year (%)	Size (N)
2002	458	344	802	20%	15%	36%	2,253
2003	486	252	738	19%	10%	29%	2,541
2004	489	149	638	19%	6%	25%	2,574
2005	590	41	631	21%	1%	22%	2,803

Overall College Attendance. Figure 3 illustrates the percentage of graduates from Hart District's Class of 2002, 2003, 2004, and 2005 who attended college immediately following graduation, one year after graduation, two years after graduation, three years after graduation. Overall, **36**, **29**, **25**, **and 22** *percent* of the graduates in 2002, 2003, 2004, and 2005 continued their education by enrolling at a four-year college or university at some point following graduation. While there appears to be a decline in the total percentage of graduates attending a four-year institution, the class of 2003, 2004, and 2005 percentages may increase in a year or two. Additional analyses will need to be conducted to see if there is an increase in the number of graduates from the Class of 2002, 2003, 2004, and 2005 attended a four-year college or university immediately following graduation (**20**, **19**, **19**, **and 21** *percent*, respectively). An additional **15**, **10**, **6**, **and 1** *percent* of graduates from the Class of 2002, 2003, 2004, and 2005 (respectively) ultimately went on to attend a four-year college or university at some point following graduates from the Class of 2002, 2003, 2004, and 2005 (respectively) ultimately went on to attend a four-year college or university at some point following one year after graduates.

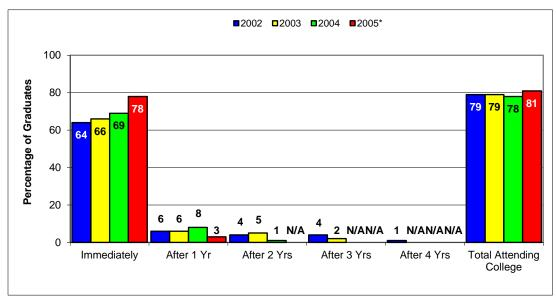


Figure 3 Hart District Graduates-Class of 2002, 2003, 2004, and 2005: Postsecondary Enrollment Patterns

Table 4 lists the top five most common four-year colleges and universities and the number of Hart District graduates attending each institution from the 2002, 2003, 2004, and 2005 Hart District graduates. California State University-Northridge (CSUN), San Diego State University (SDSU), and the University of California-Santa Barbara (UCSB) were consistently among the top five four-year colleges or universities attended by Hart District graduates from the Class of 2002, 2003, 2004, and 2005. Other four-year colleges or universities among the top five for the Class of 2002, 2003, 2004, and 2005 included the University of California-Los Angeles (UCLA), University of California-Irvine (UCI) and Brigham Young University (BYU).

			Class		Class		Class
			of		of		of
	Class of	Four Year	2003	Four Year	2004		2005
Four Year Schools	2002 (N)	Schools	(N)	Schools	(N)	Four Year Schools	(N)
		California		California			
California State		State		State			
University -		University -		University -		California State University	
Northridge	218	Northridge	198	Northridge	115	- Northridge	81
		University					
		of					
University of		California –		San Diego			
California – Los		Los		State		San Diego State	
Angeles	55	Angeles	46	University	45	University	47

Table 4 Top Five Four-Year Schools Attended by Hart District Graduates - Class of 2002, 2003, 2004, and 2005

Hart District Graduates-Postsecondary Enrollment

			Class		Class		Class
			of		of		of
	Class of	Four Year	2003	Four Year	2004		2005
Four Year Schools	2002 (N)	Schools	(N)	Schools	(N)	Four Year Schools	(N)
				University			
		University		of			
		of		California –			
San Diego State		California –		Santa		University of California –	
University	44	Irvine	43	Barbara	37	Irvine	34
				University			
				of			
University of		San Diego		California –			
California – Santa		State		Los		University of California –	
Barbara	42	University	35	Angeles	33	Santa Barbara	34
		University					
		of					
		California –		Brigham			
University of		Santa		Young		California Polytechnic	
California – Irvine	41	Barbara	35	University	31	University	28

Table 5 lists the top five most common two-year colleges and the number of Hart District graduates attending each institution from the 2002, 2003, 2004, and 2005 Hart District graduates. *College of the Canyons and L.A. Mission College* were consistently among the top five two-year colleges attended by Hart District graduates from the Class of 2002, 2003, and 2004. Also among the top five two-year colleges for the Class of 2002, 2003, 2004, and 2005 were the *Los Angeles Pierce College, Los Angeles Valley College, Moorpark College, Santa Monica College, San Diego Mesa College, Los Angeles Trade Technical, ITT Technical Institute, Santa Barbara City College, and Glendale Community College.*

			Class		Class		Class
			of		of		of
	Class of	Two Year	2003	Two Year	2004		2005
Two Year Schools	2002 (N)	Schools	(N)	Schools	(N)	Two Year Schools	(N)
		College of					
College of the		the		College of			
Canyons	818	Canyons	847	the Canyons	818	College of the Canyons	1,325

Hart District Graduates-Postsecondary Enrollment

			Class		Class		Class
			of		of		of
	Class of	Two Year	2003	Two Year	2004		2005
Two Year Schools	2002 (N)	Schools	(N)	Schools	(N)	Two Year Schools	(N)
		L.A.		L.A.			
		Mission		Mission		Los Angeles Trade	
L.A. Mission College	42	College	50	College	32	Technical	12
		Moorpark		Moorpark			
L.A. Pierce College	30	College	27	College	18	ITT Technical Institute	10
				San Diego			
San Diego Mesa		L.A. Pierce		Mesa		Santa Barbara City	
College	24	College	24	College	18	College	10
		Santa		Santa			
		Monica		Monica		Glendale Community	
L.A. Valley College	22	College	20	College	16	College	8

Recommendations

Upon review of the results, the following recommendations should be taken into consideration for the College:

- Continue outreach activities conducted by counselors at the local high schools in 2005, which correlated with a large increase in the number of students attending college immediately after high school.
- Work with the Hart District to develop additional outreach methods for graduates who do not attend college.
- Conduct additional analyses to see if graduates from the Class of 2003, 2004, and 2005 enroll at COC within three years of high school graduation.
- Conduct additional analyses to see if graduates from the Class of 2003, 2004, and 2005 enroll at a four-year college or university within three years of high school graduation.