## SANTA CLARITA COMMUNITY COLLEGE DISTRICT





# COLLEGE NOW/CONCURRENT ENROLLMENT HANDBOOK 2020-2021

William S. Hart Union High School District

## Table of Contents

2020-2021 COLLEGE NOW/CONCURRENT ENROLLMENT HANDBOOK	1
Table of Contents	2
Introduction, Definitions, and Contacts	4
Steps to offering concurrent enrollment courses	6
Administration of Concurrent Enrollment	7
Selection of Pathway Courses	7
Syllabus	7
Course Scheduling	8
Adjunct Faculty Hiring Procedures	9
Submit Application & Materials	9
Interview with Department	10
Grades and Transcripts	10
Faculty	10
Human Resources Onboarding Process	11
Email	11
My Canyons	11
Canvas	11
Web-Enhanced Courses and Hybrid or Online Instruction	11
Concurrent Enrollment Faculty Orientation	12
Facilities Tour (as needed)	13
Concurrent Enrollment Faculty Members Responsibilities	13
Syllabus	13
Course Outline of Record	14
Class Schedule, Office Hours, and Class Rules	14
Class Roster	14
Student Attendance Documentation and Adding/Dropping Students	15
Student Accommodations	16
Grading/Assessment Tools	16
Concurrent Enrollment Faculty Evaluation	17
Confidentiality of Concurrent Enrollment Student Records	18
Absence Reporting/Request for Leave of Absence	18
Communication Procedures	19
Student Conduct Guide for Faculty	19
Behavioral Intervention Team (BIT)	19
Mandated Reporting	19
Emergency Procedures	20
Appendix	21
APPENDIX I – CLASSROOM BEST PRACTICES GUIDE	21
Strategies for Engaging Students and Improving Retention	23
APPENDIX II – EFFECTIVE SYLLABUS DESIGN	26
APPENDIX III – POSITIVE ATTENDANCE ROSTERS (samples)	27

* DDENIDIV   V COV (ID	Updates	~
VDDFKII 11 & 11 / — ( ( ) / / II /	LINGSTOC	,,

## Introduction, Definitions, and Contacts

This handbook is designed to provide information regarding Concurrent Enrollment classes operated by College of the Canyons and the high schools within the William S. Hart Union High School District. Special thanks and gratitude are extended to Bakersfield College (Kern Community College District), who generously volunteered their version of this handbook.

By definition, concurrent enrollment offers students an opportunity to enroll in college-level coursework to earn college credits while they are pursuing their high school diplomas.

**Dual Enrollment:** At College of the Canyons, students in concurrent enrollment courses take college courses at their high school during the day when school is in session, closed to the public. Concurrent enrollment courses are taught by College of the Canyons approved faculty.

**Concurrent Enrollment:** Concurrent enrollment refers to college courses that are taught at the college or high school but are offered outside regular high school hours. Concurrent enrollment courses are also taught by College of the Canyons approved faculty. These courses are open to the general public. The California Community College System collectively refers to Concurrent Enrollment classes as Concurrent Enrollment.

**College NOW:** Concurrent enrollment courses on the high school campus that are held outside the students' regular high school hours. These courses are open to the general public.

**College Credit:** Students enrolled in Concurrent Enrollment will be enrolled in and earn college credit for the concurrent enrollment course. They will have a final grade posted to a College of the Canyons transcript and a final grade posted to their high school transcript. The grades assigned to the College of the Canyons are considered final grades and cannot be removed from the transcript. All grades earned through Concurrent Enrollment, including non-passing grades, will be posted to the College of the Canyons transcript.

Minimum (Teaching) Qualifications and Hiring for Dual/Concurrent Enrollment: Faculty, including high school teachers who meet minimum qualifications (as established by the Minimum Qualifications for Faculty and Administrators in California Community Colleges), will be required to interview at College of the Canyons, and if approved, may teach College of the Canyons concurrent enrollment/concurrent enrollment courses as a College of the Canyons employee.

#### Why Should Students Participate in Concurrent Enrollment?

Concurrent enrollment is an equity approach to help students make the transition from high school to college. Concurrent enrollment is part of a national movement to increase the college attainment, which means encouraging a college-going culture and supporting college persistence among those who have little college experience in their families. For such students, concurrent enrollment can be an introduction to higher education that helps them understand

what college offers, may enhance aspirations and encourage future college attendance by showing students that they are indeed capable of doing college-level work. Concurrent enrollment can also decrease both the time to completion and the cost of post-secondary education, and supports our workforce development in California.

Additional information about Concurrent Enrollment and other Early College Programs, in addition to what is found in this handbook, can be found on the college website at the following <u>site</u>.

#### Contacts

Associate Vice President, Instruction – paul.wickline@canyons.edu , 661-362-3152

Outreach & School Relations Director - kari.soffa@canyons.edu, 661-362-5417

<u>Instruction Office (for absences)</u> – <u>steph.paglia@canyons.edu</u>, 661-362-3412

#### **Participating High Schools**

<u>Bowman High School</u> – 21508 Centre Pointe Parkway, Santa Clarita, CA 91350 telephone: 661-253-4400 with <u>calendar</u> and <u>bell schedule</u>

<u>Canyon High School</u> – 19300 W. Nadal Street, Canyon Country, CA 91351 telephone: 661-252-6110 with <u>campus map</u>, <u>calendar</u>, and <u>bell schedule</u>.

<u>Castaic High School</u> – 31575 Valley Creek Road, Castaic, CA 91384 telephone: 661-259-0033 with <u>campus map</u>, <u>calendar</u>, and <u>bell schedule</u>.

<u>Hart High School</u> – 24825 North Newhall Avenue, Santa Clarita, CA 91321 telephone: 661-259-7575 with campus map, calendar, and bell schedule.

<u>Golden Oak Adult School</u> – 23201 Dalbey Drive, Santa Clarita, CA 91355 telephone: 661-253-0583 with <u>calendar</u>.

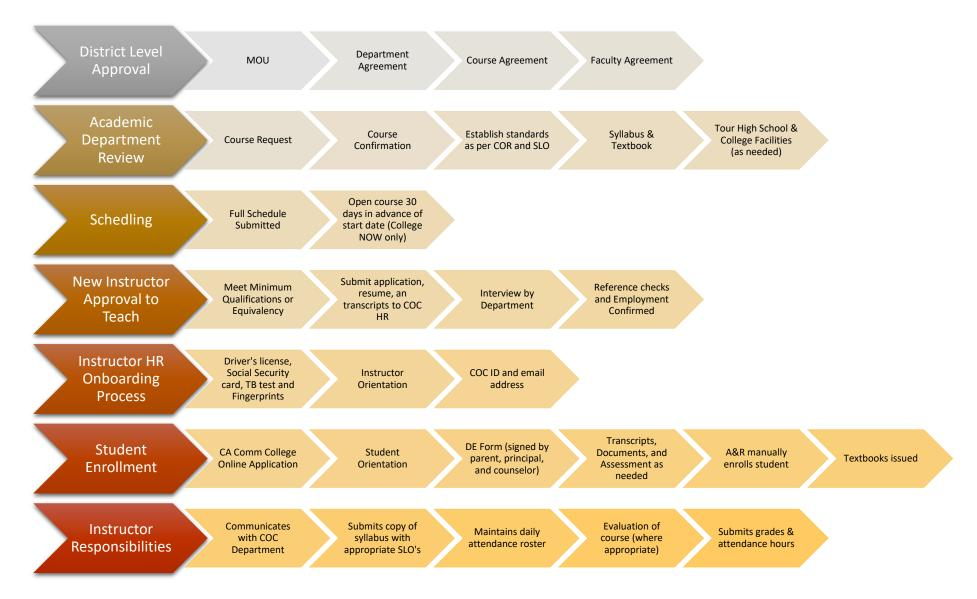
<u>Golden Valley High School</u> – 27051 Robert C. Lee Parkway, Santa Clarita, CA 91350 telephone: 661-298-8140 with <u>campus map</u>, <u>calendar</u>, and <u>bell schedule</u>.

<u>Saugus High School</u> – 21900 Centurion Way, Santa Clarita, CA 91350 telephone: 661-297-3900 with <u>campus map</u>, <u>calendar</u>, and <u>bell schedule</u>.

<u>Valencia High School</u> – 27801 N. Dickason Drive, Valencia, CA 91355 telephone: 661-294-1188 with <u>campus map</u>, <u>calendar</u>, and <u>bell schedule</u>.

<u>West Ranch High School</u> – 26255 West Valencia Boulevard, Stevenson Ranch, CA 91381 telephone: 661-222-1220 with <u>campus map</u>, <u>calendars</u>, and <u>bell schedule</u>.

## Steps to offering concurrent enrollment courses



## Administration of Concurrent Enrollment

Offering concurrent enrollment courses requires an executed Memorandum of Understanding (MOU) between the Santa Clarita Community College District (on behalf of College of the Canyons) and the William S. Hart Union High School District for a period of up to five years.

## Selection of Pathway Courses

College of the Canyons has established numerous pathways in conjunction with the William S. Hart District. A number of these pathways are offered at the high schools. Courses identified in these pathways are offered as concurrent enrollment.

Concurrent enrollment courses are selected as a collaboration between College of the Canyons department faculty and administration and high school teachers and administration. If a high school site wishes to request a specific course for concurrent enrollment, the appropriate Department Chair and <u>Dean</u> from College of the Canyons will review the request along with the offices of Instruction and Outreach & School Relations. The Department Chair and <u>Dean</u> will determine the appropriateness of the course based on course content, learning outcomes, and pathway and enrollment management considerations. Instruction and Outreach & School Relations will evaluate the request in the context of overall concurrent enrolment offerings.

When a course is offered as part of Concurrent Enrollment, College of the Canyons' approved <a href="Course Outline of Record">Course Outline of Record</a> must be followed and must include all current student learning outcomes; <a href="there may be no deletions from the Course Outline of Record">the Course Outline of Record</a>. A copy of the Course Outline of Record may be found on the college's <a href="elumen website">eLumen website</a>. The Department Chair should review the syllabus, student learning outcomes, and textbook selection.

After selection of a course to be offered as part of Concurrent Enrollment, the following is a brief list of items the Department Chair and <u>Dean</u> should consider when reviewing the concurrent enrollment course. College of the Canyons seeks to support conversations between college and high school faculty, administration, and other relevant staff to ensure the success of all students.

## Syllabus

- The syllabus shall conform to department and Academic Senate policies.
- The syllabus may be approved by the college department faculty.
- The syllabus must include appropriate student learning outcomes found on the <u>Course</u> <u>Outline of Record</u>.
- Appropriate methods of evaluation should be included as part of the grading scheme as per the Course Outline of Record.

#### Materials and Reprographics

- The materials in the class should be the same as the materials used in the college course.
- Sufficient material should be offered to students to complete the coursework.
- If a class has a laboratory component, materials related to student safety shall be addressed with the department and the site.
- The Library at the high school will contain appropriate out-of-class materials to support
  methods of instruction and methods of evaluation as per the <u>Course Outline of Record</u>.
  Concurrent enrollment students will also have access to the COC database and library
  materials on both campuses as well.
- Faculty are expected to print and copy high volume materials at either the Valencia or Canyon Country campuses. On occasion, if an emergency arises and an item needs to be printed or copied at the high school, this is permissible but should be done sparingly. Requests can be submitted to our Reprographics center online via <a href="Repro@canyons.edu">Repro@canyons.edu</a> (Valencia) and/or <a href="cccrepro@canyons.edu">cccrepro@canyons.edu</a> (Canyon Country) or by using the online order form at <a href="https://www.canyons.edu/administration/reprographics/index.php">https://www.canyons.edu/administration/reprographics/index.php</a>. You can also stop by the Reprographics in BONH-125 (Valencia) or the CCC Switchboard.

#### *Textbooks*

• The textbook should be approved by the college's academic department.

#### Schedule

- Office hours to support college-level instruction are required by instructors to ensure
  access and equitable opportunities for students, so these should be scheduled at the
  site, either before or after class, in concert with Instruction.
- Start dates and end dates for Concurrent Enrollment classes may differ (per high school site) from the traditional College of the Canyons semester start/end dates. In addition, frequency of offerings per week may vary, depending on the high school site. All scheduling information will be communicated to Concurrent Enrollment teaching faculty by Instruction.
- The William S. Hart Union High School District academic calendar differs from the College of the Canyons calendar. For example, during the fall semester, College of the Canyons only takes Thursday and Friday off for Thanksgiving break; the William S. Hart Union High School District takes an entire week off for Thanksgiving. Any lost class time is factored into the scheduling of each Concurrent Enrollment course. Such scheduling anomalies will be communicated to all Concurrent Enrollment faculty by Instruction.

## Course Scheduling

Once a course has been selected to be offered as a concurrent enrollment course, the Office of Instruction will be responsible for the scheduling of the course. The course will be offered for

the total number of hours as listed in the <u>Course Outline of Record</u>. College of the Canyons will work with each high school to determine the appropriate start date, end date, days, and times of the course. Each course scheduling is unique. The course will be scheduled into the high school course periods, and work within the bell schedule of each individual high school. The courses will likely not be scheduled as they are at the College of the Canyons campuses.

Instruction will work with each high school to ensure the course is set in a classroom appropriate for the type of course offered. Faculty are encouraged to see Appendix I on suggested best practices to enhance the classroom experience for their students.

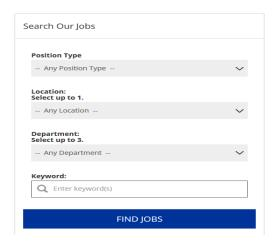
## Adjunct Faculty Hiring Procedures

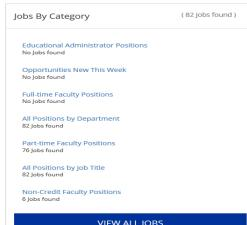
Upon being identified as a potential Concurrent Enrollment faculty member, the applicant must meet appropriate minimum qualifications (as established by the Minimum Qualifications for Faculty and Administrators in California Community Colleges) or equivalency and complete the college's Human Resources onboarding process.

## **Submit Application & Materials**

All potential concurrent enrollment adjunct faculty are required to submit an electronic application to the College of the Canyons adjunct pool specific to the discipline they will teach (<a href="https://www.canyons.edu/administration/humanresources/employment/index.php">https://www.canyons.edu/administration/humanresources/employment/index.php</a>).

College of the Canyons utilizes an online application system. *Click on the "<u>Academic</u>* <u>Openings</u>" *or "<u>Non-Academic Openings</u>" <i>links* to view a complete list of open positions for each area and to apply online.





- Apply to
   <a href="https://www.canyons.edu/administration/humanresources/employment/index.php">https://www.canyons.edu/administration/humanresources/employment/index.php</a>
- The application should include:
  - Online application

- Resume/CV
  - i. If seeking to demonstrate professional experience, list industry experience outside of teaching experience as well
- Transcripts
- Other documents as needed

#### Equivalency Review

If potential faculty do not meet the minimum qualifications, but the applicant possesses qualifications that are at least equivalent to the minimum qualifications for a particular discipline, the applicant may submit an Equivalency application (depending on the discipline; this will be denoted on the <u>HR job announcement</u>). Equivalence can be determined through

- a. Degree Equivalence
- b. Academic Background Equivalence
- c. Professional Achievement Equivalence

The applicant should clearly describe and provide documentation for equivalence as per <u>AP7121</u>. It is highly recommended that the applicant work with Human Resources for support in the process. An Equivalency Committee reviews applications to make determinations regarding equivalence.

## Interview with Department

Qualifying concurrent enrollment faculty applicants, vetted through the initial application process, will be contacted by Human Resources for an interview at the college.

Once the department has completed interviews, the department will then make offers to selected candidates to be part of the adjunct pool for that department. Once selected as an adjunct, the newly hired faculty member will be added to the adjunct faculty Pool.

## **Grades and Transcripts**

College of the Canyons will send final grades to the Hart District for all concurrent enrollment courses. The student will not be required to request a transcript to have their grades sent to their high school. However, if a student requests a transcript, College of the Canyons provides the transcript to the student in two ways: Official or Unofficial. Students may view an unofficial transcript on their <a href="My Canyons">My Canyons</a> account at any time. The student may request an unofficial transcript and official transcript through <a href="My Canyons">My Canyons</a>.

## Faculty

Thank you for joining the College of the Canyons to teach Concurrent Enrollment Courses. This section is designated for the faculty member who has been assigned to teach a college course

at one of our local high school campuses. We are excited you took this opportunity to provide college courses to students while they are still in high school.

## **Human Resources Onboarding Process**

After the College determines that the faculty member meets minimum qualifications for the specific discipline, the College of the Canyons Human Resources department completes the onboarding and clearance process required of all adjunct faculty, including:

- A copy of their <u>Driver's License</u> and <u>Social Security card</u>
- TB test and Fingerprint Results

#### Email

College communications are issued through the Canyons email system. You must ensure that you are set-up with a College of the Canyons email account, which will have generally taken the form: first.last(names)@canyons.edu. For example, John Smith will have an email address: john.smith@canyons.edu. To request a COC email account for your use while you are employed by the District, log on to the COC Website, and click on Information Technology from the A-Z Directory. There you will find a link to "Request an Account" under "Quick Links". You can also access this form here:

https://app.canyons.edu/offices/css/account request/account req form.asp.

Faculty should regularly check the email account as this is the primary means of communication from College of the Canyons.

## My Canyons

My Canyons is used to find your class roster, drop students, submit grades, quick access to forms such as an incomplete, and links designed for faculty.

All faculty are assigned a My Canyons Account. To set up this account, go to my.canyons.edu and click on Faculty. Click on "Create an Account/Reset Your Log In and Password". Follow all the prompts. If you lose this username and password, you can come back to that link to reset your username and password. If you continue to have trouble logging in, please contact Linda De Leon at linda.deleon@canyons.edu.

#### Canvas

Faculty are encouraged to use College of the Canyons' learning management system, Canvas. If you wish to use Canvas, then you will need to complete Canvas Certification, see below.

## Web-Enhanced Courses and Hybrid or Online Instruction

Many faculty will use Canvas to give students access to lecture notes, course materials, administer quizzes and tests, and a gradebook. To use Canvas for these purposes, faculty must complete the following:

- **Technology Baseline:** This self-paced online training ensures that faculty have the basic computer knowledge necessary to teach online.
- Canvas Certification: This training provides an overview of Canvas, including layout and settings, how to build, organize and edit content, effective online communication tools, and Canvas assessment tools. Training can be completed through the <u>online self-paced</u> <u>Canvas course</u>. (Prerequisite: Technology Baseline)
- Section 508/Accessibility workshop: This training is provided to ensure that web pages, electronic content, and software are compliant under Section 508 of the Rehabilitation Act. Complete this training by attending 1-hour workshop, offered throughout the year, including during the summer. Scheduling details are listed at the <a href="Professional">Professional</a>
   Development website and announced via COC email. (Prerequisite: Technology Baseline)

In order to teach 100% online courses at College of the Canyons, you must first become certified to do so with the College. The Academic Senate has established **Online Instructor Qualifications**. In brief, these qualifications require that before teaching online/hybrid, faculty must complete the following or the equivalent:

- **Technology Baseline:** This self-paced online training ensures that faculty have the basic computer knowledge necessary to teach online.
- Canvas Certification: This training provides an overview of Canvas, including layout and settings, how to build, organize and edit content, effective online communication tools, and Canvas assessment tools. Training can be completed through the <u>online self-paced</u> <u>Canvas course</u>. (Prerequisite: Technology Baseline)
- Section 508/Accessibility workshop: This training is provided to ensure that web pages, electronic content, and software are compliant under Section 508 of the Rehabilitation Act. Complete this training by attending 1-hour workshop, offered throughout the year, including during the summer. Scheduling details are listed at the <a href="Professional Development website">Professional Development website</a> and announced via COC email. (Prerequisite: Technology Baseline)
- College-level coursework in online teaching strategies: At COC, "Introduction to Online Instruction" (previously ITL-106) fulfills this requirement, and is offered 3 to 4 times per year through the <u>Center for Excellence in Teaching and Learning</u>. Register online at <u>MyLearningPlan</u>. An equivalent fee-based course is also available to complete through <u>@ONE</u>.
- **Certificate Renewal:** Faculty will refresh their Online Instructor Qualifications **every three years** by completing a self-paced online training (approximately two hours), which includes updates on technology, regulations, accreditation requirements, best practices, and resources.

## Concurrent Enrollment Faculty Orientation

In advance of the start of the term, an orientation may be held for all new concurrent enrollment faculty to familiarize them with the college's process and procedures and to offer an opportunity to answer any questions. This will be held for FLEX credit (or alternatively, instructors will be paid at their non-instructional rate) prior to the start of the courses.

## Facilities Tour (as needed)

In some cases, concurrent enrollment faculty members may tour the facilities to make sure they are appropriate to deliver course work (e.g., Construction lab, Welding workspace, etc.) and that appropriate instructional media (e.g., A/V equipment) are available prior to the first day of class. All tours should be arranged through the Associate Vice President of Instruction.

## Concurrent Enrollment Faculty Members Responsibilities

## Syllabus

At the beginning of each semester, faculty must prepare and distribute current course syllabi to each student in every class taught on the first day.

Such syllabi shall be consistent with the approved course of record and should include, as applicable, an outline of course objectives and requirements (exams, assignments, written work, field trips, etc.), grading policy, course content, student learning outcomes, and any specific rules or expectations of the faculty. Please remember that the syllabus is an official and legally binding contract between faculty and students.

Contact your Department Chair or refer to Appendix II of this handbook for further guidelines on constructing a course syllabus. In general, each syllabus should include and consider the following guidelines:

- At a minimum, the concurrent enrollment syllabus must include the college name, official
  course title, course prefix and number, section number, and SLOs. Faculty are encouraged
  to include additional Syllabus Elements from the approved Academic Senate guidelines (see
  Appendix II Effective Syllabus Design).
- At least one week prior to the start of the course, concurrent enrollment faculty are encouraged to ask the College discipline-specific Department Chair or Curricular & Assessment Coordinator (where appropriate) to review the syllabus.
- Student Learning Outcomes, found in the official <u>Course Outline of Record</u>, must be noted on the syllabus.
- Methods of Evaluation must be included, as per the official <u>Course Outline of Record</u>, that denotes an appropriate grading scheme for the course.
- The syllabus should include a statement regarding academic integrity. Issues of cheating and plagiarism are pervasive on today's college campuses. Though there are alarming statistics of students who know what plagiarism is, there are still a number of naive students who do not truly understand the concept. Let students know what the policies are, and what the consequences of academic dishonesty entail. Refer to the college website for very specific information on conduct policies.

13

 An electronic copy of the syllabus must be provided to the appropriate College of the Canyons <u>Dean</u>, at the beginning of the semester, for accreditation documentation.

#### Course Outline of Record

The College of the Canyons approved Course of Record must be followed; <u>no deletions from</u> <u>the Course Outline of Record are permitted</u>. The approved course of record may be found online at: <a href="http://canyons.elumenapp.com/public">http://canyons.elumenapp.com/public</a>. For assistance with this, please contact your department chair.

## Class Schedule, Office Hours, and Class Rules

All classes must begin and end on time. The course has been aligned to the high school bell schedule and meets for the required number of hours as listed on the course syllabus to comply with contact hour requirements. In addition, office hours are required, so these should be scheduled at the site, either before or after class, in concert with Instruction to answer student questions and provide overall additional student support (e.g., tutoring). It is important to instruct and/or supervise students during all class times. Establish and consistently enforce appropriate classroom rules and procedures. These should be addressed in the course syllabus.

A template on how to capture attendance hours will be emailed to you. You are responsible for collecting attendance hours to be reported per student at the end of the semester or term.

#### Class Roster

The Class roster is available in <a href="My Canyons">My Canyons</a>. To receive a username and password, please see go to <a href="my.canyons.edu">my.canyons.edu</a> and click on Faculty. Click on "Create an Account/Reset Your Log In and Password". In order to print or access a class roster, log on to <a href="My Canyons">My Canyons</a>, and have the PDF version emailed directly to you. A roster can be printed at any time throughout the term using <a href="My Canyons">My Canyons</a>. Please remember to check the roster after each drop deadline (located in the upper right hand corner of your roster) to ensure you have an accurate student count. Everyone on the roster should be sitting in class. Everyone sitting in class must be on the class roster. Everyone who is on the roster after the withdrawal deadline must receive a grade.

## Student Attendance Documentation and Adding/Dropping Students

#### Student Attendance Documentation

Faculty must document daily student attendance. At the end of the semester when final grades are reported for each student (see "Grading" below), faculty will also have to enter these hours (known as positive attendance). Please make sure that daily rosters (Appendix III) demonstrating daily attendance is submitted to the A&R office at the college via Linda De Leon (linda.deleon@canyons.edu), as this is important audit information, and we are required to keep these records as documented verification of hours.

## Adding Students

Adding students to a concurrent enrollment course is different than adding students to a regular high school course. The students must be approved by their high school to take a concurrent enrollment course. If a student attends a class and they want to be added, direct the student to meet with their high school counselor. If the counselor believes this is an appropriate course for the student, the student will then be required to complete the requirements to be added to your course. You may be contacted to ensure there is room in your course. Once the student has been added to the course, the student's name will appear on your class roster.

## **Dropping students**

Similar to the uniqueness in adding students to a concurrent enrollment course, if you choose to drop a student as per below, it is important to work with Kari Soffa to ensure the high school is notified as well. There are two required drop periods for a college course and one optional drop period. To drop a student, go to the <a href="My Canyons">My Canyons</a> website. Faculty must process your noshow, census and withdrawal drops online. Log onto <a href="My Canyons">My Canyons</a> using your User Name and Password any time during the drop periods and drop a student at your convenience. Students may not be dropped after the withdraw deadline.

<u>No-show Drops</u>: If a student does not attend the first course meeting, faculty are required to drop the student from the roster.

<u>Census Drops</u>: If the student has stopped attending since the first day of class and has not come back to the course prior to the census date for the course (i.e., the add/drop deadline), the faculty is required to drop the student to clear the roster of any students not in attendance.

<u>Withdrawal (Optional Drop)</u>: The college catalog states, "Any student absent for any reason, for more than 10% of the class meetings, may be dropped from the class prior to 75% of the course." This is at faculty discretion; faculty do NOT have to drop a student who has missed classes or who has stopped attending. Procedures for withdrawing for non-attendance should be outlined in the course syllabus and followed.

<u>Required Notification</u>: In all three instances noted above, if you ultimately drop a student, please email Kari Soffa, <u>kari.soffa@canyons.edu</u>, so we may inform the high school of the removal of the student from the course roster.

## Student Accommodations

Students taking concurrent enrollment courses who have approved Section 504 Plans may seek accommodations through the Disabled Students Programs & Services (DSPS) office at College of the Canyons. Students requesting accommodations must provide the DSPS office with a copy of their Section 504 Plan documentation; additional documentation may be necessitated as determined by the DSPS office. Similarly, if a student has an Individualized Education Program (IEP) Plan, any requests for accommodations must be made through the DSPS office while also providing appropriate documentation.

Once the disability has been verified by the <u>DSPS</u> specialist at College of the Canyons, the necessary paperwork will be completed and the student can schedule an appointment to meet with the <u>DSPS</u> staff to discuss and receive their **accommodation letter**. An accommodation letter denotes the appropriate accommodations for that student. **All students are responsible to show their faculty member their letter of accommodation**, and if they want to continue receiving accommodations each semester, visit the <u>DSPS</u> office and receive an accommodation letter with the current semester date stamped.

We encourage faculty to please provide the accommodations listed on the student's letter, and if there are any questions or concerns, to contact the <u>DSPS</u> office at 661.362.3341.

## Grading/Assessment Tools

Assessment for the course is outlined in the <u>Course Outline of Record</u>. The faculty may administer exams or other assessment tools consistent with course objectives. Please return student graded materials, with appropriate feedback, in a timely manner to each student. Faculty may use the Canvas gradebook to ensure the students have access to their grades throughout the term. Faculty are encouraged to see Appendix I on suggested best practices to enhance the classroom experience for their students.

## Grading

The grades of A, B, C, D, F, EW, FW, or I may be assigned to a student as a final grade based on the college's grade policy found <u>here</u>.

An EW grade is assigned only when a student is permitted to withdraw from a course
due to specific events beyond the control of the student affecting their ability to
complete a course and may include a job transfer outside the geographical region, an
illness in the family where the student is the primary caregiver, when the student who is
incarcerated in a California state prison or county jail is released from custody or

involuntarily transferred before the end of the term, when the student is the subject of an immigration action, or other extenuating circumstances, making course completion impracticable.

- The FW grade is assigned to a student who failed the course based on non-attendance after the withdrawal date, not based on understanding of the material.
- An Incomplete (I) grade may be assigned to a student in the course when extenuating circumstances prevent timely completion of the course and the student is passing with a C or higher. The faculty and student must complete the Grade Contract at the time final grades are submitted. The Incomplete Grade Contract is submitted to Linda De Leon in A&R no later than the deadline for final grades. All incomplete work must be completed by the student no later than the following semester. Please note that when follow-up work occurs between the student and the faculty subsequent to the completion of the semester or term in which the student received an Incomplete, faculty are not paid for their work with the student.

Final grades are due for all students on the roster within 48 hours of the last class period. The grades must be submitted in <a href="My Canyons">My Canyons</a>. If the course is also assessing Student Learning Outcomes (SLOs), the SLO data is submitted via <a href="eLumen">eLumen</a>. Faculty should contact their department chair or the SLO Technician for instructions on how to submit SLO data via <a href="eLumen">eLumen</a>. To submit final grades, go to <a href="My Canyons">My Canyons</a>, Log In, Select Faculty, and Select Grades. Select the term and section to record grades. Please have all grades ready prior to entering them in the system. The system is timed and will time you out. Please see the counter at the bottom of the page to see how much time you have left. You will also need to enter the positive attendance hours (required for all Concurrent Enrollment courses) the student has earned for the entire term on this same page. Once you hit the submit button, you cannot use the back button.

Final grades are only to be submitted through <u>My Canyons</u>; you will not be providing your grades to the high school nor to parents. Please refer parents to their high school should they have any questions about (final) grades. The final grades, once uploaded and certified in <u>My Canyons</u>, will be shared with the Hart District. The Hart District will then post the final grades onto the student's high school record.

## Concurrent Enrollment Faculty Evaluation

The Department Chair will monitor the quality of instruction in order to assure compliance with the Concurrent Enrollment MOU and the standards established by the California Community College Chancellor's Office, the Association of Community College and Junior Colleges (ACCJC), and College of the Canyons.

Adjunct faculty are evaluated during the first semester of employment and at least one time every four semesters of employment. Per the AFT contract and at the option of the department

chair, an adjunct faculty member may be evaluated more often and/or when the faculty is assigned to teach a new course.

The <u>AFT</u> contract describes the evaluation process for part-time faculty; the <u>COCFA</u> contract describes the evaluation process for full-time faculty. For further information regarding the evaluation process and other negotiated matters, please consult Article 8 of the <u>AFT</u> contract and Articles 7 and 8 of the <u>COCFA</u> contract. The evaluation will be maintained in the faculty member's permanent file in the College of the Canyons Human Resources office.

## Confidentiality of Concurrent Enrollment Student Records

FERPA (Family Educational Rights and Privacy Act) - FERPA is a Federal law that is administered by the Family Policy Compliance Office (Office) in the U.S. Department of Education. Once a student reaches 18 years of age or enters a postsecondary institution, they become an "eligible student," and all rights formerly given to parents under FERPA transfer to the student. FERPA generally prohibits the improper disclosure of personally identifiable information derived from education records to anyone other than the student.

In the classroom setting, faculty should be careful when passing back exams, quizzes, reports, and/or any other graded assignments. Student privacy should be maintained at all times. For example, it is not appropriate to stack graded assignments and allow students to sort through the stack and obtain their graded paper(s) while simultaneously viewing other student scores. Regardless of a student's grade on a particular assignment, faculty have a duty to ensure the confidentiality of these records at all times, especially in our day-to-day interactions with students.

On occasion, a parent or other outside person may inquire about a student's progress in a class, especially if the student is less than 18 years of age. Please note that faculty should NOT disclose any information to this parent or outside person under any circumstances; in fact, one should not even formally acknowledge that the student is enrolled at the college. Once more, the privacy and confidentiality of the student must be preserved at all times.

If a student and accompanying parent, guardian, or outside person request a conference with the faculty (to discuss the student's grade), the faculty member must first obtain written permission from the student to include the accompanying parent, guardian, or outside person in the conference. Moreover, once the student consents to having the parent, guardian, or outside person present during a conference, it is recommended that the meeting occur with the student and all stakeholders at the same time (and not separately).

## Absence Reporting/Request for Leave of Absence

If ill, unavoidably detained, or engaged in approved professional, departmental, or college business, it is the responsibility of the Concurrent Enrollment faculty to contact their department chair, <a href="mailto:Dean">Dean</a>, and Steph Paglia (661-362-3412; <a href="mailto:steph.paglia@canyons.edu">steph.paglia@canyons.edu</a>), prior to the absence. Otherwise, it is assumed that faculty will attend each class session during the

assigned class hours in the normally assigned location as stipulated in the signed contract with College of the Canyons. Upon return from the absence(s), faculty must fill-in the appropriate absence form and submit it to the appropriate <a href="Dean">Dean</a>. They will sign the absence form and submit the paperwork to Payroll for processing. Faculty cannot arrange for substitutes. Please check with your department chair to determine if a substitute has been authorized.

#### Communication Procedures

Concurrent enrollment faculty should communicate through the offices of Instruction when any questions or concerns arise with respect to teaching at a particular high school site. The offices of Instruction will respond to the concurrent enrollment faculty in a timely manner and subsequently communicate to the high school site liaison where appropriate.

For non-site-specific questions, please confer with your Department Chair, Curricular & Assessment Coordinator, and/or <u>Dean</u>.

## Student Conduct Guide for Faculty

Concurrent Enrollment students must follow the College of the Canyons Student Code of Conduct. If questions or concerns arise about a student in your concurrent enrollment course, or if faculty are unsure about a conduct case, please contact Michael Joslin, Associate Vice President of Student Services at Michael.joslin@canyons.edu. Below are links regarding student conduct.

<u>Student Conduct Guide for Faculty</u> - This document is located on the College of the Canyons intranet. You must have your College of the Canyons network username and password to access this document. You can access it directly at intranet.canyons.edu, click on "College Information".

<u>Student Conduct Code</u> – this document is located on the Student Services page and can be found at here.

## Behavioral Intervention Team (BIT)

The Behavioral Intervention Team (BIT) is a multi-disciplinary group whose purpose is to support faculty and staff by providing a structured, positive method to address student classroom behaviors which may negatively impact either the student or the college community. If classroom faculty encounter a recurring behavioral issue with students, Michael Joslin (Michael Joslin@canyons.edu; 661-362-3260) should be contacted immediately, and the situation will be assessed. For more information, please see the BIT website.

## Mandated Reporting

The California Penal Code mandates that certain professional occupations follow specific requirements for reporting suspected child abuse cases to the proper authorities. Penal Code

Section 11166(a) specifically identifies child care custodians (teachers) as mandated reporters. Failure to report suspected child abuse may result in criminal charges. Please be mindful of mandated reporting responsibilities, and if you have any concerns, contact Michael Joslin.

## **Emergency Procedures**

Through the leadership provided by our Incident Command Systems (ICS) team, College of the Canyons has done extensive outreach in recent years across our district while also working with our local school districts to enhance our Emergency Preparedness. Information regarding the college's Emergency Operations and Safety can be found <a href="https://example.com/here">here</a>. Specifically, instructors are encouraged to take a moment to familiarize themselves with our college's <a href="https://emergency.com/here</a>. Operations Plan, <a href="https://emergency.com/here</a> <a href="https://emergency.com/here</a>. and the student emergency guide to <a href="https://example.com/here</a> <a href="https://emergency.com/here</a>.

Recognizing that our concurrent enrollment courses are located at various high schools across the William S. Hart Union High School District, it is also important for instructors to be familiar with emergency protocol at the various high school sites, which includes participating in any drills that occur during their classes. After-hours Administrative interns are available on school sites and they are on an emergency call list for the afterschool classes. There is an emergency manual in each classroom and this information can also be found as follows for each respective high school:

**Bowman High School** 

Canyon High School

Castaic High School

**Hart High School** 

Golden Oak Adult School

Golden Valley High School

Saugus High School

Valencia High School

West Ranch High School

## **Appendix**

## APPENDIX I – CLASSROOM BEST PRACTICES GUIDE

#### **Leading Research in Classroom "Best Practices"**

## Seven Principles for Good Practice in Undergraduate Education (Chickering and Reisser, 1993)

- Encourage student-faculty contact in and out of class
- Encourage cooperation among students through collaborative assignments and in-class, group exercises
- Encourage active learning by having students apply course content to real-world situations
- Provide prompt feedback throughout the term
- Emphasize time on task by indicating how long students should spend on an assignment
- Communicate high expectations
- Respect diverse talents and ways of learning by providing a variety of learning modes (written, oral, visual) that are culturally relevant

#### <u>Eight Characteristics of an Effective Teacher</u> (Langlois & Zales, 1992)

- Promotes high expectations of student achievement
- Provides careful delineation of course methods and routines
- Uses varied and appropriate teaching methods and materials
- Creates a supportive, cooperative atmosphere
- Shows enthusiasm, energy, caring, and maintains a nonthreatening atmosphere
- Manifests a belief that their subject is important
- Relates instruction to student interests
- Demonstrates content expertise

#### Growth Mindset (Dweck, 2006)

Carol Dweck has demonstrated that students who adopt a fixed mindset tend to respond to academic setbacks with a sense of helplessness. Alternatively, those with a growth mindset typically respond to setbacks with a commitment to master the material and succeed. Students with a fixed mindset tend to believe that something is "wrong" with them, and often express these defeatist traits in their academic career. Instead, we want to encourage students by fostering the following positive attributes:

- Thinking "I can see the relevance of this to my future"
- "I am successful in what I have been doing and can actually do this"
- Enhanced enjoyment through active participation in the classroom and increased intellectual curiosity
- Increased motivation
- Decreased anxiety

Those adopting a growth mindset seem to believe that intelligence is changeable, and that people can improve with hard work and perseverance, and moreover, that failure is a natural, healthy part of the learning process.

#### High-Impact Educational Practices

Research has shown that high-impact practices have considerable benefits for students and can foster student success. Below are just a few selections of high-impact practices faculty might consider employing in their teaching:

#### Collaborative Assignments and Projects

Collaborative assignments attempt to bring together diverse groups of students in an effort to broaden our understanding by listening to the viewpoints of peers. This can be done through study groups, team-based projects, and cooperative presentations. Such assignments can also be broadened to include global learning projects, which study racial, economic, gender, and other differences found throughout the world.

## Community-Based Learning

This type of practice entails experiential learning in local communities, working and learning alongside experts in a wide range of fields. Service learning provides opportunities for students to gain work experience, while often adding value through community outreach, organization, and partnerships. This type of learning also conforms to the broader mission of the college. Please contact our Office of Community-Based Learning for more information on how to incorporate service learning into classes.

#### Internships (Cooperative Work Experience Education)

Internships are increasingly valuable in today's competitive job market, and offers hands-on experience in a student's projected career field. Internships allow students to gain not only experience but also networking skills while working closely with professionals in their field. As part of a course, students draft a paper relating to what has been learned. Please contact our <a href="Internship Program office">Internship Program office</a> for more information on the process for offering students an internship.

#### Capstone Courses and Projects

These projects involve summative experiences, often assigned at the end of a semester, or a student's college career. Capstones emphasize application of learning, often via research papers, or portfolios.

For more information on high-impact practices, see this link, provided by the American Association of Universities and Colleges, 2008,

http://www.aacu.org/leap/documents/hip tables.pdf.

## Strategies for Engaging Students and Improving Retention

Most students decide whether to continue enrollment within the first 6-8 weeks of their first semester. What happens on the first day of class frequently sets the learning climate for the entire semester and may help a student decide whether to stay or leave. The following is a list of suggested classroom activities for the first week that classes that so many faculty members have found to be useful:

- Begin building connections with your students by introducing yourself. Tell students
  what you would like them to call you and how you can be reached outside of class. Tell
  them how you chose your field of study and your educational background. If you went
  to a community college, be sure to let them know that as well. Tell them why you are
  teaching at COC.
- Learn about your students. Ask students to complete an informational survey listing name, major, work information, how many hours a week they work outside of class, why they are taking this class, what other courses they are taking, what grade they expect to earn, how much time they expect to study outside of class, their strengths and weaknesses, previous related courses, etc. Ask students to let you know if they have special needs of which you should be aware.
- Learn student names as quickly as possible, and use them when addressing students in class (and out of class). The following suggestions may help you quickly learn names:
  - Ask students to introduce themselves (a great way to take attendance without you worrying how to initially pronounce names!) and share something that will help you and the rest of the class learn their names. This can also be done as a paired-activity with students introducing each other. This will encourage student participation and classroom interaction.
  - Take pictures and paste them on index cards. Use them as "flash cards" to help you learn names.
  - You may want to use name tags or name tents to help class members get to know one another's name.
- Be enthusiastic. If you act bored or lack passion for teaching or your subject matter, you
  will impart that attitude to your students. Why would students want to learn your
  subject if you don't seem interested or interesting?
- Help students connect with classmates. Encourage students to have an in-class-buddy, study partners, or learning teams, and have them exchange phone numbers and e-mail addresses.

- Set a positive tone that focuses on student success. When students see your syllabus and course requirements, they may feel overwhelmed. Be reassuring. Let students know that you believe they can succeed, and let them know you will help them. The purpose of the initial class session should set up an expectation for success—not scare students away!
- Involve students and encourage participation in first-day activities so that they become active learners early in the course. You may ask students to discuss what they already know about the subject matter of your course or why they signed up for your course.
- Don't just read the syllabus. Students find that as uninteresting as faculty do! Instead, design a group activity for students to understand both the syllabus and course policies. In this way students will get to know their classmates and begin to make connections as well as learn about the syllabus. When forming groups, use something class related. For example, in a computer programming class, you might ask students to line up according to their birthdays. You can then explain that they just demonstrated the process of "sorting" and as part of the course they will learn how to write programs so that the computer can automate such a task. You can also give a take-home quiz on the syllabus (a great homework assignment for the first class and a great way for students who miss the first class to learn about the requirements!). Scoring the quiz will help you learn what students understand and don't understand about your expectations and allow you to focus on just those points of the syllabus during the second day of class.
- Determine students' goals and objectives while discussing your goals and objectives. Let students know how your course can fit in with their personal or career goals and objectives.
- Explore students' fears and apprehensions. In your class, and perhaps in the college setting, there are students who are entering an unfamiliar environment that carries with it a new set of performance expectations and different social principles. Acknowledge these factors, address students' apprehensions, and encourage their academic performance.
- Communicate what students can expect of you and what you expect of them. This can be done orally or by writing students a short letter or posting a brief biography on Canvas.
- Help students understand the amount of work that goes into being successful. Explain
  that being successful in college is less about "brains" and more about willingness to
  work hard and spend many hours outside of class reading, reviewing, doing
  assignments, and studying. Help students budget their time by informing them how
  much time they will need to devote to study outside of class.

- Don't dismiss class early on the first day. If there is time remaining after your syllabus activity, begin communicating the content of your course, provide an overview of course material and content, explain the relevance and usefulness of the course material (i.e. transferability, prerequisites, vocational applications, etc.).
- Build a sense of community in and out of the classroom. Provide opportunities for students to get to know and learn from other students in the class. Integrating academics and social opportunities increases retention. Use collaborative/cooperative assignments to foster social and academic integration.

Many of these suggestions are not just for the first day. You may want to review these suggestions whenever you are starting a new topic, explaining a difficult assignment, or periodically throughout the course.

#### APPENDIX II – EFFECTIVE SYLLABUS DESIGN

Effective teaching and learning require a partnership between faculty and students. Consider the syllabus a contract between faculty and students: it provides a binding agreement stating your expectations, how the student should proceed, and how faculty will evaluate the student.

Ideally, the syllabus is a description and plan for a course and should facilitate student learning. Thus, the course syllabus forms the backbone of a course offering:

"The syllabus functions as a major communication device that provides details of how student learning will be assessed and about the roles of both student and instructors in the learning and assessment process." (Habanek, DV. An Examination of the Integrity of the Syllabus, College Teaching, 2005; 53:62–4)

As such, the Academic Senate recommends the following elements for all course syllabi:

Required:	Strongly	Recommended	Optional**
	Recommended		
College Name	Instructor(s) Name	Course Description	Academic Integrity
Official Course Title	Office Hours and	Missed Exam Policy Course Obje	
	Location		
Course Prefix and	Instructor(s)' Contact	Grade Scale to Determine	Department Grading
Number	Information	Final Grade	Policies
Term	Schedule and	List of Graded Assignments	Units
	Location(s) of Class	and Value in Relation to	
	Meeting(s)	Final Grade	
Section Number(s)		Late Policy for Assignments	Outline of all Content
			covered in course
SLO(s)		Absence/Tardy Policy	Prerequisites
		List of Class Meetings &	Submission Policy
		Relevant Assignments	
		Schedule Change Policy	Revision of
			Assignments Policy
			Classroom Courtesy
			Add/Drop Deadlines

<sup>\*\*</sup> There may be additional Optional items to consider, such as lab safety or information about field trips.


Approved by the Academic Senate, March 23, 2017

## APPENDIX III - POSITIVE ATTENDANCE ROSTERS (samples)

Faculty will be provided with a Summary Positive Attendance Roster (sample below) via email that will allow them to track total hours for the entire semester.

# **Positive Attendance Report**

Document total hours of attendance per student per class meeting (e.g. 1 hour and 20 minutes = 1.33). At the end of the term, please email this form to Linda De Leon at linda.deleon@canyons.edu



## APPENDIX IV - COVID Updates

## Syllabus

Within your syllabus, please be sure to include the following information for students, beyond what is in the handbook.

- How the student should contact you.
- How the course will meet, days and times for synchronous interaction, asynchronous interactions.
- How to access the recordings of your synchronous sessions.
- Canyons Connects information.
- Canvas Student Support: <a href="https://www.canyons.edu/academics/onlineeducation/studentsupport/canvasstudentguides.php">https://www.canyons.edu/academics/onlineeducation/studentsupport/canvasstudentguides.php</a>
- General Student Support: <a href="mailto:earlycollege@canyons.edu">earlycollege@canyons.edu</a>

## Hart District Schedule – Approved on July 15, 2020

The Hart District approved a 100% online schedule for their students for the first 5 weeks of courses. They will reevaluate the decision to move back into the classroom and when that may occur. As of now, they have decided to be online until September 14, 2020.

Time	Monday All Students	Tuesday All Students	Wednesday All Students	Thursday All Students	Friday All Students
7:05 - 8:00 (55 minutes)	Dual Enrollment	Dual Enrollment Synchronous Delivery	Dual Enrollment	Dual Enrollment Synchronous Delivery	Dual Enrollment
7:30-8:20 (50 minutes)	Period 1	Period 1	Period 1	Period 1	Period 1
8:30-9:45 (75 minutes)	Period 2	Period 5	Period 2 Period 3	Period 2	Period 5
9:50-11:20 (90 minutes)	Period 3 & Advisory	Period 6 Advisory	Period 4 Period 5	Period 3 & Advisory	Period 6 & Advisory
11:25-12:40 (75 minutes)	Period 4	Period 7	Period 6 Period 7	Period 4	Period 7
12:40-1:40	Lunch	Lunch	Lunch	Lunch	Lunch
1:40-3:30 (110 minutes)	Period 8 and Blended Learning Flex Time	Period 8 and Blended Learning Flex Time	Period 8 and Blended Learning Flex Time/Teacher Meetings	Period 8 and Blended Learning Flex Tim	Period 8 and Blended Learning Flex Time
2:05 - 3:00 (55 minutes)	Dual Enrollment	Dual Enrollment Synchronous Delivery	Dual Enrollment	Dual Enrollment Synchronous Delivery	Dual Enrollment
TOTAL	350-400 m inutes	350-400 minutes	350-400 Minutes	350-400 m inutes	350-400 minutes

The schedule may change when the Hart District may decide to go back to in person course. This is the proposed schedule *after* September 14, 2020.

Time	Monday Cohort A	Tuesday Cohort A	Wednesday Cohort A-week 1 Cohort B-week 2		Thursday Cohort B	Friday Cohort B
7:05 - 8:00 (55 minutes)	Dual Enrollment	Dual Enrollment Synchronous Delivery	Dual Enrollment		Dual Enrollment Synchronous Delivery	Dual Enrollment
7:30-8:20 (50 minutes)	Period 1	Period 1	Period 1		Period 1	Period 1
8:30-9:45 (75 minutes)	Period 2	Period 5	Period 2 Period 3	Period 2 Period 3	Period 2	Period 5
9:50-11:20 (90 minutes)	Period 3	Period 6	Period 4 Period 5	Period 4 Period 5	Period 3	Period 6
11:25-12:40 (75 minutes)	Period 4	Period 7	Period 6 Period 7	Period 6 Period 7	Period 4	Period 7
12:40-1:40	Lunch	Lunch	Lunch	Lunch	Lunch	Lunch
1:40-3:30 (110 minutes)	Period 8 and Blended Learning Flex Time	Period 8 and Blended Learning Flex Time	Period 8 an Learnin Time/T Meei	ng Flex	Period 8 and Blended Learning Flex Tim	Period 8 and Blended Learning Flex Time
2:05 - 3:00 (55 minutes)	Dual Enrollment	Dual Enrollment Synchronous Delivery	Dual Enrollment		Dual Enrollment Synchronous Delivery	Dual Enrollment
TOTAL	350-400 m inutes	350-400 minutes	350-400 Minutes	350-400 m inutes	350-400 m inutes	350-400 minutes

#### **Holidays**

All approved College holidays as stated on the Academic Calendar will be observed and should be shared with your students. <a href="https://www.canyons.edu/studentservices/admissions/resources/calendar.php">https://www.canyons.edu/studentservices/admissions/resources/calendar.php</a>. Please note there are a few Hart District school holidays that are not observed by the College, specifically Monday, October 5 and Monday - Wednesday, November 23 – 25. These are college instructional days and students should be expected to attend class and/or complete assignments as you have outlined.

#### Class Roster

Outreach works with each individual school site to onboard students and complete the registration process for all dual enrollment students. Rosters should be available by August 12.

#### My Canyons Accounts

All students have a My Canyons account and have access to their email. If they are having a problem, please have the student reach out to <a href="mailto:earlycollege@canyons.edu">earlycollege@canyons.edu</a>. We will help them gain access to their email. Outreach also has a number of How-To resources related to My Canyons and student email. Please feel free to share the link: <a href="https://www.canyons.edu/studentservices/outreach/outreachresources/index.php">https://www.canyons.edu/studentservices/outreach/outreachresources/index.php</a>. All students should be using their My Canyons account. When you are contacting the student, we ask that you email their My Canyons account. For student phone numbers, please see your class roster accessed through your My Canyons account. Also, in Canvas, the student may enter their phone number as a point of contact as well.

#### Canvas

The students will have a canvas account for their high school and college courses. They are not connected. Please be sure to have a link to the canvas site available for your students. We highly recommend every instructor use Canvas for their site to allow students a place for dialogue and contact.

#### **Textbooks**

Your students will receive their textbooks from their high school library. At this time, we are expecting the students will be able to pick up their textbook for your course at the same time they are receiving their high school textbooks.