October 5, 2023

# Canyons Connects Advisory Team

## Agenda

- Welcome
- Conference Debrief
- Updates & Data
- Discussion on Canyons Connects Structure & Support

## Conference Debrief




# Canyons Connects as a Tool



















## Users & Roles

• Students: 52,577

Instructors: 1,065

Academic Leadership: 14

Service Providers: 80

Calendar Managers: 157

Student Calendar Managers: 34

## Student Contacts (6/5/23 to 10/3/23)

	Scheduled Appointments:	6,784
--	-------------------------	-------

Drop-Ins: 8,120

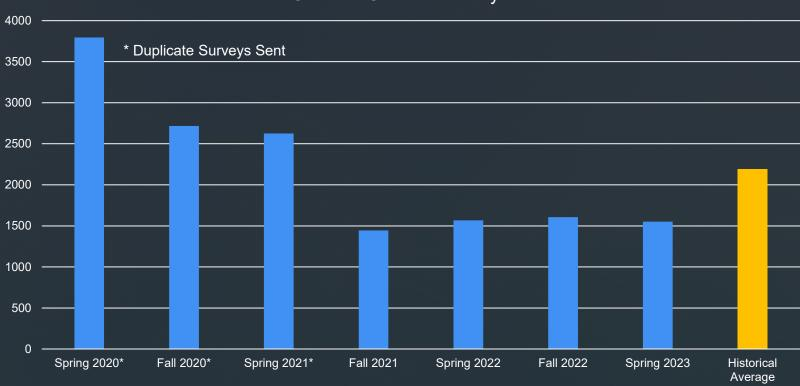
• Workshops: 3,120

Online ORNT & ADVS: 1,310

• Total: 19,334

- 25 organizational entities currently scheduling through Canyons Connects
- 2 programs currently using Kiosks to check-in and track usage

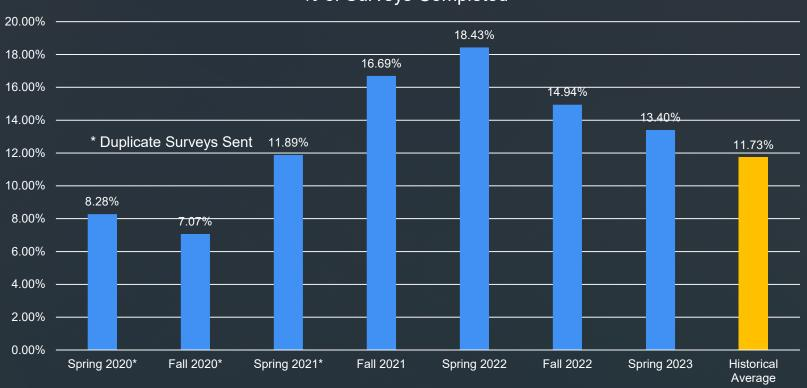
## **Count of Courses Surveyed**



## Count of Surveys Completed



#### % of Surveys Completed



## Count of Faculty Completing Surveys



#### Completed Surveys per Participating Faculty

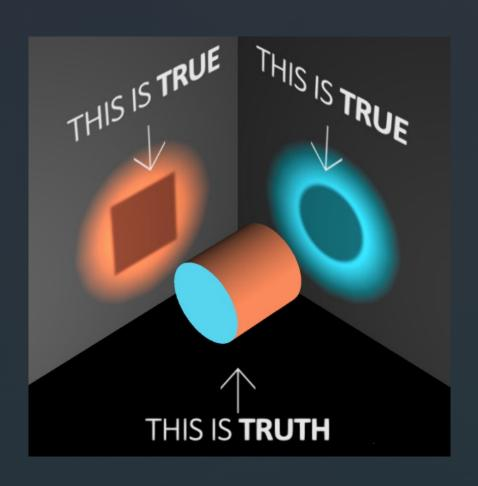


## Tracking Item Update





## **Limited Perspectives**



## Proposed Paradigm



## Nested Responsibilities

#### Faculty Progress Surveys

- •Timing
- Content
- Messaging
- •Pro Dev
- Awareness

## Scheduling & Interaction

- •Appointments
- •Drop-Ins
- •Kiosks
- Workshops
- •Messaging
- •Pro Dev
- Awareness

## Data, Metrics, & Admin

- •Reports
- •Elements
- Definitions
- •Cohorts
- •External
- Connections
- •Users/Roles
- •Pro Dev
- Awareness

#### Retention

- •Tracking Items
- •Routing/Hierarchy
- Messaging
- •Pro Dev
- Awareness

#### Onboarding

- Surveys
- •To-Do's
- •Student Orientation to CC
- Messaging
- •Pro Dev
- Awareness