

Information Technology 661.362.3953 www.canyons.edu/helpdesk

By Justin Smith REV 08'18

OnBase - Document Imaging

To access a digital document for your department, simply navigate to the following web resource from your office computer with firefox, chrome, or internet explorer.



Open a web browser

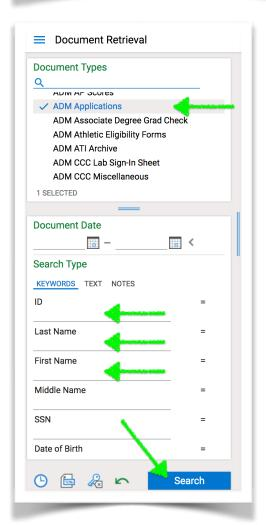
FireFox works great

Navigate to:

https://onbase.canyons.edu

Login with your **user name** and **password**. (credentials are the same as your email)

tip! The user-name AUTO capitalizes...



Once logged in, **select the document type** you need to view.

tip! To search multiple document types at the same time, hold [ALT] and select the additional document type. ([COMMAND] for mac)

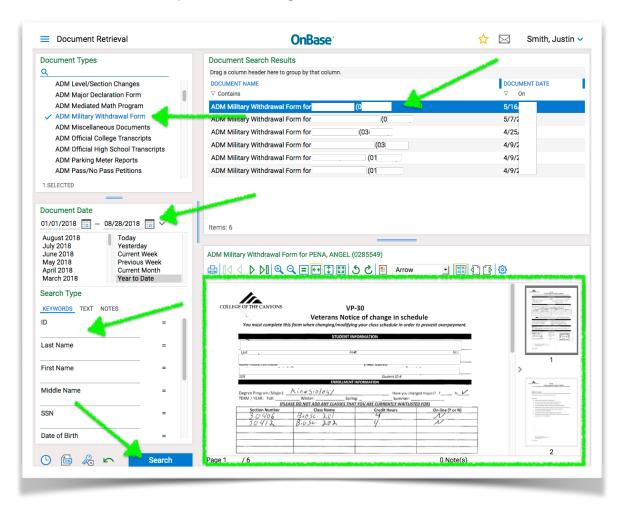
Fill in the search boxes below to refine your search.

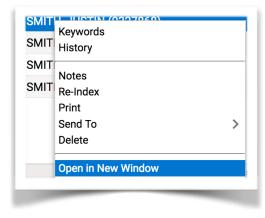
Click Search



Double Click on the document you need.

Your document will show up in the bottom right section of the browser window.





Tip! Right click on the document and select **Open In New Window** for a larger view.

Super Mega Plus Tip!

Move that new window to your second monitor and start a new search for another document type to maximize your desktop real-estate.